Key Stage Analysis 2019

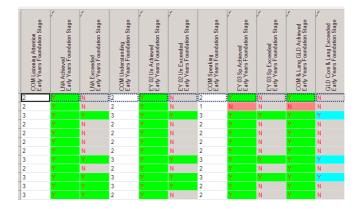
EYFS, Phonics, Key Stage 1 and Key Stage 2

Download results as normal.

Early Years Analysis

Focus – Assessment – Marksheet Entry

- Open the Marksheet called CAS EYFS Profile Good Level Dev 2019.
- The Marksheet will have the results for all 17 ELGs.
- Click Calculate the Marksheet calculates whether the ELG has been met or exceeded and calculates overall development levels.



- Focus Student CAS Early Years GLD Analysis 2019
- The report will run as an Excel file. Change the drop down in cell C4 to show Early Years Foundation Stage.
- The Excel Report also has a tab for Individual Goal Analysis, once more change the drop down in Cell C4





Phonics Analysis

Focus – Assessment – Marksheet Entry

- Open the marksheet CAS Phonics Screening Achieved Year 1
- The Marksheet will have the Phonics check mark and Grade
- Click Calculate the Marksheet calculates whether Phonics Check was achieved in Year 1
- Repeat for the Marksheet CAS Phonics Screening by end Year 2

- Focus Student CAS Phonics Key Groups Analysis Y1 2019
- Focus Student CAS Phonics Key Groups Analysis Y2 2019
- Choose relevant Year Group and Registration group (optional).
- The report will run as an Excel file. Change the drop down in cell C4 to show Phonics Check Year 1

Result Set																
Phanics Check Year 1																
Date of Admission							Ma	rk Ran	ges							
01/09/2015																
	Cohort		0-9		10-	-19	20	-24	25	-29	30	-31	32+: Achieving expected standard			
	No	%	No.	%	No.	%	No.	%	No.	%	No.	%	No.	%	Nat	
All Students	9	100%	0	0%	0	0%	0	0%	1	11%	0	0%	8	89%	82%	
Male	7	78%	0	0%	0	0%	0	0%	1	14%	0	0%	6	86%	79%	
Female	2	22%	0	0%	0	0%	0	0%	0	0%	0	0%	2	100%	86%	
Gender Gap		56%	-	0%	-	0%	-	0%	-	14%	-	0%	-	14%	7%	
Disadvantaged (PPI)	0	0%	0		0		0		0		0		0			
Not Disadvantaged	9	100%	0	0%	0	0%	0	0%	1	11%	0	0%	8	89%		
PPI Gap	-	100%	-		-				-		-		-		0%	
CLA	0	0%	0		0		0		0		0		0			
FSM	0	0%	0		0		0		0		0		0		70%	
EAL	0	0%	0		0		0		0		0		0		82%	
EAL Gap to all	-	100%	-		-		-		-		-		-		0%	
SEN E	0	0%	0		0		0		0		0		0		19%	
SEN S	0	0%	0		0		0		0		0		0			
SEN K	1	11%	0	0%	0	0%	0	0%	0	0%	0	0%	1	100%	48%	
SEN all	1	11%	0	0%	0	0%	0	0%	0	0%	0	0%	1	100%	44%	
No SEN	8	89%	0	0%	0	0%	0	0%	1	13%	0	0%	7	88%	89%	
SEN Gap	-	89%	-	0%	-	0%	-	0%	-	13%	-	0%	-	13%	45%	
Non-Mobile	0	0%	0		0		0		0		0		0			
Autumn Born	2	22%	0	0%	0	0%	0	0%	0	0%	0	0%	2	100%	87%	
Spring Born	5	56%	0	0%	0	0%	0	0%	1	20%	0	0%	4	80%	83%	
Summer Born	2	22%	0	0%	0	0%	0	0%	0	0%	0	0%	2	100%	78%	
Ethnicity																
▼	0	0%	0		0		0		0		0		0			

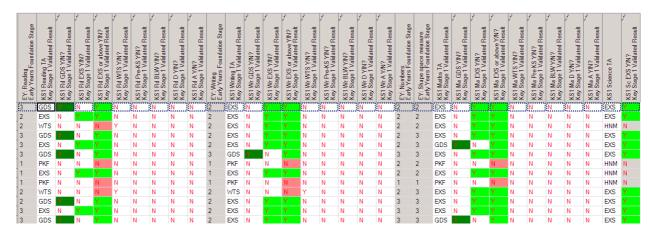




Key Stage One Analysis

Focus - Assessment - Marksheet Entry

- Open the marksheet CAS KS1 Attainment Overview 2019
- The Marksheet will have the Early Years and KS1 Teacher assessments
- Click Calculate the Marksheet calculates whether Expected or Greater Depth was recorded



- Focus Student CAS KS1 Attainment Key Groups 2019
- Focus Student CAS KS1 Dashboard
- Focus Student CAS EYFS-KS1 Transition Matrix 2019

No. In Cohort	- 11		Key Stage 1 Analysis Year 3														\neg																
Date of Admission	_									Atta	inmer	t Ana	ysis fo	or Wo	rking	lowar	ds, Ex	pecte	d Stan	idard+	, Grea	ter De	epth							_			
01/09/2017																		_															
		Reading									Writing									Maths									Science				
	Cohort			ohort Working Towards			Expected Standard+			Greater Depth			Working Towards			Expected Standard+			Greater Depth			Working Towards			Expected Standard+			Greater Depth			Expected Standard		
	No	%	No.	%	Nat	No.	%	Nat	No.	%	Nat	No.	%	Nat	No.	%	Nat	No.	%	Nat	No.	%	Nat	No.	%	Nat	No.	%	Nat	No.	%	Nat	
All Students	11	100%	2	18%	17%	7	64%	75%	5	45%	26%	1	9%	22%	8	73%	70%	1	9%	16%	0	0%	18%	9	82%	76%	1	9%	22%	8	73%	83%	
Male	6	55%	- 1	17%	19%	3	50%	71%	2	33%	22%	1	17%	26%	3	50%	63%	0	0%	12%	0	0%	17%	4	67%	75%	- 1	17%	24%	4	67%	80%	
Female	5	45%	1	20%	15%	4	80%	80%	3	60%	29%	0	0%	18%	5	100%	77%	1	20%	20%	0	0%	18%	5	100%	77%	0	0%	20%	4	80%	85%	
Gender Gap	-	9%	-	3%	4%	-		9%	-	27%	7%	-	17%	8%	-	50%	14%	-	20%	8%	-	0%	1%	-	33%	2%	-	17%	4%	-	13%	5%	
Disadvantaged (PPI)	3	27%	0	0%		2	67%	62%	- 1	33%	14%	0	0%		2	67%	55%	0	0%	8%	0	0%		2	67%	63%	0	0%	12%	2	67%	71%	
Other	8	73%	2	25%		5	63%	79%	4	50%	29%	1	13%		6	75%	74%	- 1	13%	18%	0	0%		7	88%	80%	- 1	13%	25%	6	75%	86%	
PPI Gap	-	45%	-	25%	0%	-	4%	17%	-	17%	15%	-	13%	0%	-	8%	19%	-	13%	10%	-	0%	0%	-	21%	17%	-	13%	13%	-	8%	15%	
CLA	0	0%	0			0			0			0			0			0			0			0			0			0			
FSM	2	18%	0	0%		- 1	50%	60%	0	0%	13%	0	0%		- 1	50%	53%	0	0%	7%	0	0%		- 1	50%	61%	0	0%	11%	1	50%	69%	
EAL	0	0%	0			0		73%	0		22%	0			0		69%	0		15%	0			0		75%	0		21%	0		79%	
English	- 11	100%	2	18%		7	64%	76%	5	45%	27%	1	9%		8	73%	70%	1	9%	16%	0	0%		9	82%	76%	1	9%	22%	8	73%	84%	
EAL Gap to English	-	100%	-		0%	-		3%	-		5%	-		0%	-		1%	-		1%	-		0%	-		1%	-		1%	-		5%	
SEN E	0	0%	0			0		13%	0		2%	0			0		9%	0		1%	0			0		13%	0		2%	0		15%	
SEN K	2	18%	1	50%		0	0%	33%	0	0%	5%	1	50%		0	0%	25%	0	0%	2%	0	0%		- 1	50%	36%	0	0%	5%	1	50%	46%	
SEN all	2	18%	1	50%		0	0%	30%	0	0%	5%	1	50%		0	0%	22%	0	0%	2%	0	0%		- 1	50%	33%	0	0%	5%	1	50%	42%	
No SEN	9	82%	1	11%		7	78%	84%	5	56%	29%	0	0%		8	89%	79%	1	11%	18%	0	0%		8	89%	84%	1	11%	25%	7	78%	90%	
SEN Gap	-	82%	-	39%	0%	-	78%	54%	-	56%	24%	-	50%	0%	-	89%	57%	-	11%	16%	-	0%	0%	-	39%	51%	-	11%	20%	-	28%	48%	
Non-Mobile	9	82%	2	22%		6	67%		4	44%		1	11%		7	78%		1	11%		0	0%		8	89%		0	0%		7	78%		
Autumn Born	5	45%	1	20%		4	80%	81%	2	40%	34%	1	20%		4	80%	77%	0	0%	22%	0	0%		5	100%	83%	1	20%	30%	5	100%	88%	
Spring Born	4	36%	0	0%		3	75%	75%	3	75%	25%	0	0%		3	75%	70%	- 1	25%	15%	0	0%		3	75%	76%	0	0%	21%	3	75%	83%	
Summer Born	2	18%	1	50%		0	0%	69%	0	0%	18%	0	0%		1	50%	63%	0	0%	10%	0	0%		1	50%	69%	0	0%	14%	0	0%	78%	
Ethnicity																					<u> </u>									ـــــ			
₩	0	0%	0	l		0	1	l	0	l		0	1	1	0	1		0		1	0			0			0	l	I	0	1 1		



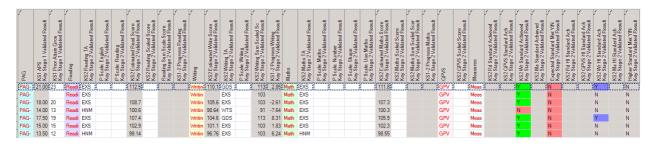
Key Stage Two Analysis

Focus - Assessment - Marksheet Entry

- Open the marksheet CAS KS1 APS Calculator 2019
- The Marksheet will have the KS1 results for current Year 6
- Click Calculate the Marksheet calculates an Average Points Score for KS1 and the Prior Attainment Group

Focus – Assessment – Marksheet Entry

- Open the marksheet CAS KS2 Attainment and Progress 2019
- The Marksheet will have the KS2 results for current Year 6 with their KS1 APS and PAG from the previous Mark Sheet



- Focus Student CAS KS2 Key Groups Attn Prog 2019
- Focus Student CAS KS2 Dashboard
- Focus Student CAS KS1-KS2 Transition Matrix 2019
- Focus Student CAS KS2 Scaled Score Analysis 2019



